



## **Production Aids and Accessories**

**Products and Solutions for Assembly** 





### About ASG

We are personally committed to understanding and exceeding our customers' requirements. We are committed to continuously improving our products and processes.

**We are dedicated** to delivering products, services, and solutions on time and at a competitive value.

ASG, Division of Jergens, Inc. is an ISO 9001:2008 certified manufacturer, provider and service center for products and solutions focused around assembly. Since the 1970s, we have developed a first-class reputation unrivaled in the industry offering a wide range of world class products through our various world wide locations.

We offer a wide selection of products including: electric, pneumatic and manual torque control screwdrivers; torque and angle control precision fastening systems; automatic screw feeders and screw presenters; torque testers and calibration services; custom designed automation equipment as well as a full line of accessories.

ASG also offers a selection of value-added products and solutions including engineering and consulting services, financing, and extended protection and maintenance plans.









#### **Industry Commitment**

ASG is committed to the highest quality standards, ensuring that all processes and procedures are followed to produce the best products for our customers. We maintain ISO 9001:2008 certification for the manufacture, distribution, and service of assembly tools. Maintaining membership in key industry organizations in order to stay abreast of the most current industry trends and information is vital to serving our customers.







#### About HIOS



HIOS Inc. has specialized in the manufacture of screw tightening equipment since its establishment in 1970. HIOS continues to develop business today while considering global environment and improving overall work efficiency. HIOS aims to provide the highest quality while creating a comfortable working environment from the viewpoint of customers. They review the environment surrounding tightening operations from various aspects and try to improve it every day.

## **Assembly Product Group** Reliable Performance



ASG Assembly features a wide range of products and solutions for general assembly. Featured in this product group: HIOS premium brand electric torque control screwdrivers and accessories, ASG brand torque control screwdrivers and accessories, and general assembly workstation aids. With unsurpassed error-proofing, high reliability, durability and repeatability, ASG Assembly products ensure long life and ease of use.

### **Table of Contents**

About ASG	2
About HIOS	3
About ASG Assembly	3
Section 1: Torque Testers	4
Section 2: Tool Balancers and Positioners	16
Section 3: Torque Arm and Tool Support Stands	17
Section 4: Tape and Label Dispensers	20
Section 5: Screw Presenters and Accessories	27

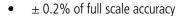


## Section 1: Torque Testers

#### **ASG DTT Series**

The ASG DTT Series Torque Testers are full capability, proven systems newly redesigned offering even more features than before.





• Calibration certificate traceable to N.I.S.T.

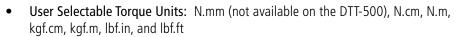
Reads clockwise or counterclockwise

Compact Size: 7.1 x 4.3 x 2.3 in. (181 x 109 x 59 mm)

• Light Weight: 5.0 lbs (2.3 kg)

LCD display graphics

17 hour battery life



Communications: Mini USB to USB and RS-232

3 Modes of Operation: Track, Peak, and First Peak

 Multiple Functions: Auto Reset, Auto Memory, Auto Zero, Real Time Clock, Pass/Fail Statistics, Torque Bar, Battery Indicator, Charging Status Indicator, and Transducer State

• 500 readings stored in memory

 Data collection Torque Link software included, available for download on the Literature/ Downloads page on www.asg-jergens.com

• 3/8" female square drive

Not for use with impact or pulse tools



Madal Number	ASC Number	Torque Range		
Model Number	ASG Number	lbf.in	N.m	
DTT-5	66700	0.5 - 5.0	0.06 - 0.56	
DTT-10	66701	1.0 - 10.0	0.11 - 1.13	
DTT-30	66702	3.0 - 30.0	0.33 - 3.4	
DTT-50	66703	5.0 - 50.0	0.56 - 5.6	
DTT-100	66704	10.0 - 100.0	1.13 - 11.3	
DTT-200	66705	20.0 - 200.0	2.3 - 22.6	
DTT-500	66706	50.0 - 500.0	5.6 - 56.5	

#### **Standard Equipment**

Each DTT torque tester includes the following:

- Selection of rundown adapters for power tools (See page 5 for details)
- Battery charger 12 V, 500 mA, 110-120 VAC (US) style wall plug
- Mini USB to USB cable
- Mounting plate (DTT-200 and DTT-500 models only)
- Carrying case



### **ASG DTT Series (Continued)**

ASG #CP66614 and #CP66616 are springs to be used with #CP66612 Adapter.

Additional optional rundown adapters can be found on page 7.

Included with DTT-5 (66700)					
ASG Number	Tuno	Daine Cine	Torque Range		Carina Calas
A3G Nullibel	Туре	Drive Size	lbf.in	N.m	Spring Color
66620	Adapter w/ Spring	4 mm HIOS	0.25 - 2.0	0.03 - 0.23	Black
CP66612	Adapter	1/4" Hex	N/A	N/A	N/A
CP66614	Spring	N/A	1.3 - 5.0	0.15 - 0.56	Yellow

Included with DTT-10 (66701) and DTT-30 (66702)					
ACC Number	T	Dulya Clas	Torque Range		
ASG Number	Type	Drive Size	lbf.in	N.m	Spring Color
66620	Adapter w/ Spring	4 mm HIOS	0.25 - 2.0	0.03 - 0.23	Black
CP66612	Adapter	1/4" Hex	N/A	N/A	N/A
CP66614	Spring	N/A	1.3 - 5.0	0.15 - 0.56	Yellow
CP66616	Spring	N/A	4.5 - 26.0	0.51 - 2.9	Black

Included with DTT-50 (66703) and DTT-100 (66704)					
ASG Number	ber Type Drive Size Torque Range			6 1 61	
A3G Nullibel	Туре	Drive Size	lbf.in	N.m	Spring Color
66633	Adapter w/ Spring	4 mm HIOS	4.5 - 26.0	0.51 - 2.9	Black
66617	Adapter w/ Spring	1/4" Hex	4.5 - 26.0	0.51 - 2.9	Black
66618	Adapter w/ Spring	1/4" Hex	25.0 - 80.0	2.8 - 9.03	Black

Included with DTT-200 (66705)					
ACC Number		Drive Size	Torque Range		Carina Calas
ASG Number	Type	Drive Size	lbf.in	N.m	Spring Color
66618	Adapter w/ Spring	1/4" Hex	25.0 - 80.0	2.8 - 9.03	Black
66634	Adapter w/ Spring	3/8" Hex	50.0 - 200.0	5.6 - 22.6	Black

Included with DTT-500 (66706)					
			Torque	Range	6 1 6 1
ASG Number	Type	Drive Size	lbf.in	N.m	Spring Color
66618	Adapter w/ Spring	1/4" Hex	25.0 - 80.0	2.8 - 9.03	Black
66642	Adapter w/ Spring	3/8" Hex	50.0 - 500.0	5.6 - 56.5	Black



#### **ASG DTT-L Series**

The ASG DTT-L Series Torque Testers are affordable units designed to provide required functions for testing without the added cost of multiple features.



- ± 0.5% of full scale accuracy
- Calibration certificate traceable to N.I.S.T.
- Reads clockwise or counterclockwise
- Compact Size: 7.1 x 4.4 x 2.1 in. (181 x 112 x 54 mm)
- Light Weight: 4.8 lbs (2.2 kg)
- LCD display graphics
- 37 hour battery life
- User Selectable Torque Units: N.mm (not available on the DTT-L 500), N.cm, N.m, kgf.cm, kgf.m, lbf.in, and lbf.ft
- 3 Modes of Operation: Track, Peak, and First Peak
- Multiple Functions: Auto Shutdown, Auto Reset, Pass/Fail, Memory, Torque Bar, Battery Indicator, Charging Status Indicator, and Transducer State
- 200 readings stored in memory
- 3/8" female square drive
- Not for use with impact or pulse tools

The recommended torque range is reflected in the chart to the right.

Model Number	ASG Number	Torque Range		
Woder Number	A3d Nullibel	lbf.in	N.m	
DTT-L 5	66650	0.5 - 5.0	0.06 - 0.56	
DTT-L 10	66651	1.0 - 10.0	0.11 - 1.13	
DTT-L 30	66652	3.0 - 30.0	0.33 - 3.4	
DTT-L 50	66653	5.0 - 50.0	0.56 - 5.6	
DTT-L 100	66654	10.0 - 100.0	1.13 - 11.3	
DTT-L 200	66655	20.0 - 200.0	2.3 - 22.6	
DTT-L 500	66657	50.0 - 500.0	5.6 - 56.5	

#### **Standard Equipment**

Each DTT-L torque tester includes a battery charger. **Please note that rundown adapters** are an accessory and must be ordered separately. See page 7 for details.

- Battery charger 9 V, 500 mA, 110-120 VAC (US) style wall plug
- Mounting plate (DTT-L 200 and DTT-L 500 models only)

#### **ASG DTT and DTT-L Series Accessories**

#### **Rundown Adapters**

Below is a list of all rundown adapters ASG offers for the DTT and DTT-L Series Torque Testers.

- Rundown adapters are included with the DTT torque testers. Please see the chart on page 5 for the included adapters.
- Rundown adapters are **not** included with the DTT-L torque testers. Select the needed rundown adapters from the chart below when ordering the tester.

ASC Adams Number	Duine Cine	Torque	Range
ASG Adapter Number	Drive Size	lbf.in	N.m
66620	4 mm HIOS	0.25 - 2.0	0.03 - 0.23
66631	4 mm HIOS	1.3 - 5.0	0.15 - 0.56
66612*	1/4" Hex	1.3 - 5.0, 4.5 - 26.0 *	0.15 - 0.56, 0.51 - 2.94*
66617	1/4" Hex	4.5 - 26.0	0.51 - 2.94
66633	4 mm HIOS	4.5 - 26.0	0.51 - 2.94
66635	5 mm HIOS	4.5 - 26.0	0.51 - 2.94
66618	1/4" Hex	25.0 - 80.0	2.8 - 9.03
66639	5 mm Hex	25.0 - 80.0	2.8 - 9.03
66634	3/8" Hex	50.0 - 200.0	5.65 - 22.6
66642	3/8" Hex	50.0 - 500.0	5.65 - 56.5

<sup>\*</sup> ASG Adapter #66612 comes with two springs covering torque range from 1.3-5.0 lbf.in (0.15-0.56) and 4.5-26.0 lbf.in (0.51-2.94 N.m)





#### **ASG DTT and DTT-L Series Accessories (Continued)**



#### **DTT and DTT-L Series Mounting Plate**

• Supplied with DTT-200, DTT-500, DTT-L 200, DTT-L 500

ASG #66624

#### **DTT and DTT-L Series Mounting Stand**



- Not for use with DTT-200, DTT-500, DTT-L 200, DTT-L 500
- Torque meter not included with mounting stand



ASG #66624



ASG #66624 pictured with DTT meter



ASG #66624 pictured with DTT-L meter



ASG #66629

#### **DTT Series Communication Cable**

- ASG #66629
- Mini USB to USB
- Supplied with the ASG DTT unit

#### **Battery Chargers**



ASG #915966

ASG Number	Description	For Use With
66608	12 Volt, 500mA, 110-120V US Power Adapter (Supplied)	DTT
915966	12 Volt, 500mA, 220-240V International Power Adapter	DTT
66603	9 Volt, 500 mA, 90-264 VDC US Power Adapter (Supplied)	DTT-L
66619	9 Volt, 670 mA, 90-264 VDC International Power Adapter	DTT-L



#### **ST Series Smart Transducers**

Smart Transducers for ST Digital Torque Testers feature plug and play technology for ultimate flexibility. A single Smart Control Module can be used with each of the 22 Smart Transducers, covering a torque range of 0.5 to 2000 N.m across the series.

- Direct Plug-In and Wireless Smart Control Modules available
- Direct Plug-In Smart Control Module (AA battery operated) connects to PC via mini USB cable for data download for export to PC/SPC programs for analysis
- One Wireless Smart Receiver (AA battery operated) monitors several Wireless Smart Control Modules (connect to PC for power source and data download) one at a time
- PCFE sofrware included, available for download on the Literature/Downloads page on www.asg-jergens.com
- Simple, easy to use menu driven platform
- High visibility, organic LED screen with viewing angle of 170 degrees
- 7 user-selectable torque units for flexibility
- Modes Available Include: Date, Track, Peak, Peak 1/2, Dynamic, Set, Recall, Upload, Languages, and Communications
- Stores 2000+ results with easy upload to PC or SPC programs
- Torque accuracy  $\pm$  0.5% of actual reading from 10% to 100% of full scale
- Factory calibration certificate included
- AA battery operated units have a battery life of up to 180 hours

#### **Required Components**

Customize your torque testing needs by purchasing only the transducer(s) you need with the control module of choice. ST Series Smart Transducers require the purchase of either SCB Direct Plug-In Smart Control Module or SCBW Wireless Smart Control Module and WCBR Smart Receiver. The rundown adapters for the ST Series Smart Transducers can be found on page 12.



#### **ST Series Smart Transducers (Continued)**



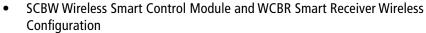
SCB Direct Plug-In Smart Control Module ASG #65200

#### **Control Modules**

There are 2 configurations to choose from when purchasing the ST Series Smart Transducers.

- SCB Direct Plug-In Smart Control Module Configuration
  - Direct Plug-In Smart Control Module (ASG #65200) connects to PC via mini USB cable for data download (AA battery operated)
  - ST Series Smart Transducer(s) as needed for torque range

#### — OR —



- Wireless Smart Control Module SCBW (ASG #65201)
  - One per torque testing station
  - AA battery operated
- Wireless Smart Receiver WCBR (ASG #65197) collects data from one/ several Wireless Smart Control Modules and connects to PC via mini USB cable (PC is power source)
- ST Series Smart Transducer(s) as needed for torque range

A single Smart Control Module can be used with each of the 22 Smart Transducers.
Purchase as many Smart Transducers as required for use with one Smart Control Module

(Direct Plug-In or Wireless). Contact ASG to discuss requirements for testing power tools.



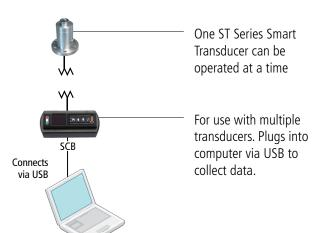
SCBW Direct Plug-In Smart Control Module ASG #65201



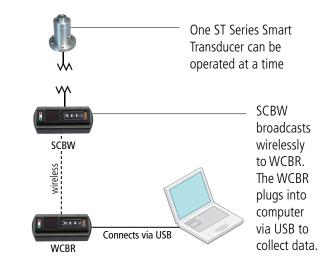
WCBR Smart Receiver Box ASG #65197

#### **Smart Control Module Configuration**

SCB Direct Plug-In Smart Control Module Configuration



SCBW Wireless Smart Control Module and WCBR Smart Receiver Wireless Configuration



## **ST Series Smart Transducers (Continued)**

Madel Noode or	ACC Normhan	Duite Circ	Torque Range			
Model Number	ASG Number	Drive Size	lbf.in	cN.m	lbf.ft	N.m
ST0.5	65284	1/4" Square	0.44 - 4.42	5.0 - 50.0		
ST1.5	65285	1/4" Square	1.32 - 13.27	15.0 - 150.0		
ST002	65202	1/4" Square	1.77 - 17.7	20.0 - 200.0		
ST3.5	65286	1/4" Square	3.09 - 30.97	35.0 - 350.0		
ST005	65203	1/4" Square	4.42 - 44.25	50.0 - 500.0		
ST010	65287	1/4" Square			0.73 - 7.38	1.0 - 10.0
ST015	65288	1/4" Square			1.1 - 11.07	1.5 - 15.0
ST020	65204	1/4" Square			1.47 - 14.76	2.0 - 20.0
ST050	65265	3/8" Square			3.69 - 36.9	5.0 - 50.0
ST100	65289	3/8" Square			7.38 - 73.8	10.0 - 100.0
ST135	65290	3/8" Square			9.96 - 99.63	13.5 - 135.0
ST150	65291	1/2" Square			11.07 - 110.7	15.0 - 150.0
ST200	65292	1/2" Square			14.76 - 147.6	20.0 - 200.0
ST250	65206	1/2" Square			18.45 - 184.5	25.0 - 250.0
ST300	65293	1/2" Square			22.14 - 221.4	30.0 - 300.0
ST400	65207	1/2" Square			29.52 - 295.2	40.0 - 400.0
ST500	65294	3/4" Square			36.9 - 369	50.0 - 500.0
ST600	65295	3/4" Square			44.28 - 442.8	60.0 - 600.0
ST800	65296	3/4" Square			59.04 - 590.4	80.0 - 800.0
ST1000	65297	1" Square			73.8 - 738	100.0 - 1000.0
ST1500	65298	1" Square			110.7 - 1107	150.0 - 1500.0
ST2000	65299	1" Square			147.6 - 1476	200.0 - 2000.0

The rundown adapters for the ST Series Smart Transducers can be found on page 12.



#### **ST Series Smart Transducer Accessories**


## **Rundown Adapters**

Rundown adapters are configured to simulate a medium joint at the maximum rated torque; the belleville washers may need to be reoriented to produce different joint rates as desired.





ASC Number	ASG Number Torque Range		Drive Size
A3G Nulliber	ozf.in	lbf.in	Drive Size
65351	5.0 - 50.0		1/4" Square
65352	10.0 - 100.0		1/4" Square
65353	20.0 - 200.0		1/4" Square
65354		1.0 - 10.0	1/4" Square
65355		2.5 - 25.0	1/4" Square
65356		5.0 - 50.0	1/4" Square
65357		10.0 - 100.0	1/4" Square
65358		15.0 - 150.0	1/4" Square
65359		25.0 - 250.0	3/8" Square
65360		50.0 - 500.0	3/8" Square
65361		75.0 - 750.0	3/8" Square
65362		100.0 - 1000.0	3/8" Square





#### **HIOS HP Series**

HIOS torque meters are premium quality torque testers with a long history of proven performance.



- Torque Accuracy:  $\pm$  0.5% of full scale
- Calibration certificate traceable to N.I.S.T.
- Data output and analog output, data can be imported to a computer, contact ASG for additional information
- Reads clockwise and counterclockwise
- 3 Modes of Operation: Track, Peak, and First Peak
- Maximum, minimum, and average of last 10 torque readings can be measured
- Up to 100 readings stored in memory
- Multiple Functions: Auto Reset, Manual Reset, Auto Send to Printer, Manual Send to Printer
- Accessories Included: Rundown adapter(s) (See page 15 for details), battery charger, and carrying case

Model Number	ASG Number	Torque Range					
Model Number	A3d Nullibel	ozf.in	lbf.in	N.m			
HP-10	64011	14.2 - 141.6	N/A	0.1 - 1.0			
HP-10	64010	N/A	0.89 - 8.85	0.1 - 1.0			
HP-100	64013	N/A	8.85 - 88.5	1.0 - 10.0			

#### **HIOS HDP Series Auditing Torque Testers**

HIOS HDP Series Auditing Torque Testers are premium quality torque testers with proven reliability and are ideal for auditing the torque of previously tightened fasteners.



- Torque Accuracy: ± 0.5% of full scale
- Calibration certificate traceable to N.I.S.T.
- Data output and analog output
- Reads clockwise and counterclockwise
- 3 Modes of Operation: Track, Peak, and First Peak
- Maximum, minimum, and average of last 10 torque readings can be measured
- Up to 100 readings stored in memory
- Multiple Functions: Auto Reset, Manual Reset, Auto Send to Printer, Manual Send to Printer
- Accessories Included: Assorted bits, battery charger, and carrying case

Model Number	ASG Number	Torque Range				
Woder Number	A30 Nulliber	lbf.in	N.m			
HDP-5	64004	0.44 - 4.43	0.05 - 0.5			
HDP-50	64003	4.43 - 44.3	0.5 - 5.0			



#### **HIOS HIT Series Torque Testers for Impact Tools**

The HIOS series HIT toque testers have a separate transducer suitable for testing impact tools.



- Torque Accuracy:  $\pm$  0.5% of full scale
- Calibration certificate traceable to N.I.S.T.
- Data output and analog output
- Reads clockwise and counterclockwise
- 3 Modes of Operation: Track, Peak, and First Peak
- Maximum, minimum, and average of last 10 torque readings can be measured
- Up to 100 readings stored in memory
- Multiple Functions: Auto Reset, Manual Reset, Auto Send to Printer, Manual Send to Printer
- Accessories Included: Battery charger and carrying case

Model Number	ASG Number		Torque Range		Female Drive	
Model Number	A3G Nullibel	lbf.in	N.m	kgf.cm	remaie Drive	
HIT-200	64030	15.9 - 159.3	1.8 - 18.0	18.4 - 183.5	3/8" Square	
HIT-500	64031	44.2 - 442.5	5.0 - 50.0	51.0 - 510.0	1/2" Square	
HIT-2000	64032	221.3 - 1593.0	25.0 - 180.0	254.9 - 1835.5	1/2" Square	

#### **HIOS HM Series**

The HIOS HM series is designed for testing fixtured tools.



- Test screwdrivers used in auto feeders, robots or built into assembly machines
- Torque Accuracy:  $\pm$  0.5% of full scale
- Calibration certificate traceable to N.I.S.T.
- Data output and analog output
- Data output for SPC
- Separate transducer
- Reads clockwise and counterclockwise
- 2 Modes of Operation: Track and Peak
- Easy calibration of screwdriver without removing from machine
- Accessories Included: Rundown adapter(s) (See page 15 for details), battery charger, and carrying case

Model Number	ASG Number	Torque Range				
woder Number	ASG Number	lbf.in	N.m			
HM-10	64033	0.89 - 8.85	0.1 - 1.0			
HM-100	64034	8.85 - 88.5	1.0 - 10.0			

### **HIOS Torque Testers Accessories**

### **Rundown Adapters**

Below is a list of all HIOS rundown adapters ASG offers for the HIOS HP and HM Series Torque Testers.

ASG Number	Drive Size		Torque Range			Included w	ith Models	5	For Use With	
ASG Number	Drive Size	lbf.in	cN.m	N.m	HP-10	HP-100	HM-10	HM-100	For Use With	
64048	4 mm HIOS	0.25 - 2.0	2.8 - 22.6						HP-10	
64049	1/4" Hex and 5 mm Hex	1.3 - 5.3	15.0 - 60.0	0.15 - 0.6					HP-10	
64050	4 mm HIOS	1.3 - 5.3	15.0 - 60.0	0.15 - 0.6	Х				HP-10	
64047	1/4" Hex and 5 mm Hex	4.4 - 26.5		0.5 - 3.0		Х			HP-10, HP-100	
64052	1/4" Hex	26.5 - 79.6		3.0 - 9.0					HP-100	
64054*	1/4" Hex	26.5 - 79.6		3.0 - 9.0					HP-100	
64055	5 mm HIOS	4.4 - 26.5		0.5 - 1.0		Х			HP-10, HP-100	
64044	#1 Phillips	1.3 - 5.3	15.0 - 60.0	0.15 - 0.6			Х		HM-10	
64045	#2 Phillips	4.4 - 26.5		0.5 - 3.0				Х	HM-100	
64043	#0 Phillips	0.25 - 2.0	2.8 - 22.6						HM-10	

 $<sup>^{\</sup>star}$  ASG #64054 must be used when testing the HIOS CL-9000 tools



#### **Battery Chargers**

ASG Number	Description	For Use With	Supplied with Product
64018	110-120 VDC 60 Hz — 7.2 V, 120 mA 110-120 VAC – US style wall plug	HIT and HM Series	Yes
64019	110-240 VDC 50 Hz — 7.3-8 V, 500 mA 110-120 VAC – US style wall plug	HP and HDP Series	Yes



## Section 2: Tool Balancers and Positioners



ASG #64313

## Tool Positioners, Tool Spring Balancers, and Tapered Drum Balancers

- Reduce operator fatigue
- Tools become weightless
- Smooth operation
- Two Types Available:
  - Tool positioner where the tool remains at whatever position it is released
  - Tool balancer where the tool is raised to the up position when released



ASG #64308



ASG #64021

ASG	Description	Weight	Capacity	Cable	Length
Number	Description	lb.	kg	ft.	m
64313	Tool Positioner	5.0	2.25	4.6	1.4
64308	Tool Spring Balancer	2.0 - 4.0	0.9 - 1.8	5.2	1.6
64309	Tool Spring Balancer	1.0 - 2.0	0.5 - 0.9	5.2	1.6
64021	Tool Spring Balancer	1.0 - 3.0	0.45 - 1.36	4.6	1.4
64022	Tool Spring Balancer	3.0 - 6.0	1.36 - 2.72	4.6	1.4
SA-2204A	Tool Spring Balancer	1.8 - 4.4	0.8 - 2.0	5.2	1.6
SA-22015	Tapered Drum Balancer	1.1 - 3.3	0.5 - 1.5	4.3	1.3
SA-22030	Tapered Drum Balancer	3.3 - 6.6	1.5 - 3.0	4.3	1.3
SA-22050	Tapered Drum Balancer	6.6 - 11.0	3.0 - 5.0	4.3	1.3
SA-22070	Tapered Drum Balancer	11.0 - 16.0	5.0 - 7.0	4.3	1.3
SA-22090	Tapered Drum Balancer	11.0 - 19.8	5.0 - 9.0	4.3	1.3
SA-2215	Tapered Drum Balancer	19.8 - 33.1	9.0 - 15.0	4.3	1.3



## Section 3: Torque Arm and Tool Support Stands



ASG #65058

#### **Articulating Torque Arms**

- Easily mounts or clamps to bench-top (clamp optional)
- Maintains tool location while allowing easy movement
- Durable, lightweight
- Adjustable height
- Specialized tool mount couplings available, please see page 19 for additional information
- Helps reduce potential operator injury to arm, wrist or hand
- Optional heavy duty spring set available

ASG Number	Operation	Max. Torque Reaction		Max. Tool Weight		Forearm Backarm	Max. Reach	
Number		lbf.in	N.m	lb.	kg	Backariii	in.	mm
65050*	Spring Assisted	100	11.3	5*	2.3*	12 x 12	27.5	698
65046*	Spring Assisted	100	11.3	5*	2.3*	12 x 6	21.75	552
65054*	Spring Assisted	100	11.3	5*	2.3*	12 x 18	33.75	857
65056	Spring Assisted	100	11.3	5*	2.3*	18 x 18	39.75	1010
65060	Pneumatically Assisted	150	16.9	10	4.5	12 x 6	21.75	552
65058	Pneumatically Assisted	150	16.9	10	4.5	12 x 12	27.75	698
65062	Pneumatically Assisted	150	16.9	10	4.5	12 x 18	33.75	857

<sup>\*</sup> Optional heavy duty springs available for up to 10lb (4.5 kg) tool weight, ASG #65048

#### **Linear Torque Arms**

- Easily mounts or clamps to bench-top (clamp optional)
- Maintains tool location while allowing easy movement
- Durable, lightweight
- Adjustable height
- Specialized tool mount couplings available, please see page 19 for additional information
- Reduces potential operator injury to arm, wrist or hand

Model	ASC Number	Max.	Max. Torque Reaction			l Weight	Max. Reach	
Number	ASG Number	lbf.in	N.m	kgf.cm	lb.	kg	in.	mm
N/A	65010	150	17	170	5	2.25	26.75	679
N/A	65013	150	17	170	1.5	0.7	19.5	495
LTA20	66203	177	20	204	6.6	3.0	26.22	666
LTA40	66204	354	40	408	6.6	3.0	26.22	666
LTA100	66205	885	100	1020	6.6	3.0	26.22	666



ASG #65010



## Torque Arm and Tool Support Stands



#### **Adjustable Tool Support Stands**

- Made of tempered anodized aluminum tubing
- Fittings are engineered plastic with 20% glass reinforced polycarbonate
- Rust-proof, chip-proof finish (no paint used)
- Keep cords out of operator's way
- Optional clamp available (ASG #65045) for clamping to bench top
- Both models pictured

ASG Number	Description	Height		Arm Length		Max. Capacity		Detetion
		in.	m	in.	m	lb.	kg	Rotation
65003	Tool Support Stand	Up to 36.0	Up to 0.9	Up to 24.0	Up to 0.6	15.0	6.8	360°
65006	Tool Support Stand	41.0 - 70.0	1.0 - 1.8	Up to 30.0	Up to 0.8	15.0	6.8	360°



#### **Tool Support Stands**

- Simple steel tube stand
- Easy to use
- Includes mounting base
- Both models pictured

ASG Number D		Description	Height		Arm Length		Max. Capacity		Rotation
A3G Nullibel	Description	in.	m	in.	m	lb.	kg	Notation	
	64312	Short Support Stand	38.0	0.97	10.0	0.25	5.0	2.3	Fixed
	64315	Long Support Stand	38.0	0.97	18.0	0.46	5.0	2.3	Fixed



#### **Swing and Fixed Boom Arms**

- Fixed or 180° swing booms
- Bolts to bench top (mounting fasteners not included)
- Each boom includes 4 wheel balancer trolley and mounting base

ASG #65071

ASG Number	Description	Height		Arm L	ength	Max. C	Rotation	
A3d Nullibel		in.	m	in.	m	lb.	kg	Notation
65070	Swing Boom Arm	48.0	1.2	36.0	0.91	30	13.6	180°
65071	Swing Boom Arm	60.0	1.5	36.0	0.91	30	13.6	180°
65072	Fixed Boom Arm	48.0	1.2	36.0	0.91	30	13.6	Fixed
65073	Fixed Boom Arm	60.0	1.5	36.0	0.91	30	13.6	Fixed

## Torque Arm and Tool Support Stands

#### **Accessories**



ASG #65043





ASG #65042



## Section 4: Tape and Label Dispensers

#### LDX-130 Label Dispenser



ASG #66147

- Compact and versatile label dispenser
- Increases productivity by automatically dispensing labels while removing and discarding backing material
- Designed for industrial or commercial use, high performance, durability, and affordable quality
- 10 feeding speed settings, easy to program
- LED counter tracks the number of labels dispensed
- 120V (ASG #66147) and 220V (ASG #66149) models available

ASG Number	66147			
Size	6.5 x 6.8 x 11 in. 165 x 173 x 279 mm			
Length of Label	0.169 to 31.5 in. 5 to 800 mm			
Width of Backing Paper	0.169 to 5.1 in. 5 to 130 mm			
Feeding Speed	10 settings up to 5.1 in/s (130mm/sec)			
Max. Diameter of Outside Roll	9.8 in. 250 mm			
Weight	9.04 lbs 4.1 kg			
Electrical Requirements	120VAC, 50/60 Hz			

#### **EZ-870 Carousel Tape Dispenser**



ASG #66134

- Easily adjustable tape length and spacing
- Cuts tape and places it on carousel at the push of a button
- Bobbin-free design
- Accepts many types of tape, including filament, polyimide, acetate cloth, glass cloth, double-sided, plastic, aluminum foil, cellophane, masking, Nomex<sup>®</sup>, copper, cloth, polyethylene, PTFE, paper, craft, OPP, polyimide (Kapton<sup>®</sup>) and more
- Can accommodate 1 roll of tape
- 120V (ASG #66134) and 220V (ASG #66144) models available

ASG Number	66134				
Accuracy of Cut	± 0.08 in. ± 2 mm				
Size	4.96 x 5.91 x 10.16 in. 126 x 150 x 258 mm				
Tape Width	0.1118 to 0.984 in. 3 to 25 mm				
Cut Length	0.59 to 2.76 in. 15 to 70 mm				
Max. Diameter of Outside Roll	5.91 in. 150 mm				
Weight	4.2 lbs 1.9 kg				
Auto Feed	Yes				
Double Sided	No				
Electrical Requirements	120VAC 50/60 Hz				



ASG #66141

#### **TD-100 Compact Tape Dispenser**

- Compact and versatile dispenser
- Pre-set cut tape length to a precise length
- Tape support to position a cut piece of tape
- Memory function can program 6 different lengths
- Can accommodate 1 or 2 rolls of tape
- Cut length of 0.169 to 39 in. (5 to 999 mm)
- Designed for industrial or commercial use
- Anti-static ABS body makes this model ideal for delicate assembly situations that include electronic sensitivity
- Choose from two dispensing modes:
  - Pre-set: allows cutting of pre-selected number of pieces; machine stops and alarm sounds when complete
  - Loop: allows continuous cutting and dispensing of material
- Cuts a large variety of adhesive and non-adhesive materials
- Usable Tape and Non-Adhesive Materials include but not limited to: Filament, Acetate Cloth, Glass Cloth, Nomex®, Prestick, Cellophane, Craft, Masking, Plastic, Protection Film, Paper Tape, Insulation Film, Aluminum Foil, Copper Foil, and more
- Excellent safety function and design
- LED counter tracks the number of cuts
- RP Model (ASG #66143) available removes paper backing from tape

ASG Number	66141			
Size	8.5 x 4.5 x 5.5 in. 216 x 114 x 140 mm			
Tape Width	0.236 to 2.36 in. 6 to 60 mm			
Cut Length	0.169 to 39 in. 5 to 999 mm			
Max. Diameter of Outside Roll	11.81 in. 300 mm			
Weight	5.5 lbs 2.5 kg			
Auto Feed	Yes			
Double Sided	No			
ESD Safe	Yes			
Electrical Requirements	120 VAC			



ASG #66136

#### **EZ-9000 GR Tape Dispenser**

- Modular blade and roller unit allows for easy on-site maintenance
- Up to six different cut lengths can be programmed to cut by selection or in sequence
- Dual photo sensors allow two rolls of tape to be cut at same time
- Tape support to position a cut piece of tape
- Pre-set and loop counter
- No bobbin needed
- Uses a range of tape thickness, from 0.002 to 0.012 in. (0.05 to 0.3 mm)
- Usable tapes include but are not limited to: Craft, PP, Vinyl, Filament, Glass Cloth, Double-Sided, Strapping, Protective Film, Aluminum Foil, and non-adhesive tapes
- Has a feeding speed of 8.7in./sec. (220mm/sec.)
- Accessories Included: Separator, Blade Oil, Guide Plate, Tweezers, Power Cord
- Anti-Static ABS body material
- RP Model (ASG #66161) removes paper backing from tape available
- Arm mount kit available, please see page 24 for additional information



ASG #66161 (RP)

ASG Number	66136 (EZ-9000GR)				
Size	4.57 x 5.5 x 8.4 in.	116 x 140 x 213 mm			
Tape Width	0.24 to 2.36 in. 6 to 60 mm				
Cut Length	0.2 to 39 in.	5 to 999 mm			
Max. Diameter of Outside Roll	11.81 in.	300 mm			
Weight	3.5 lbs 1.6 kg				
Auto Feed	Yes				
Double Sided	Yes				
ESD Safe	Yes				
Electrical Requirements	100V-240V	/ 50/60 Hz			
RP Model Dimensions	4.57 x 11.9 x 12.6 in.	116 x 302 x 320 mm			
RP Model Weight	7.3 lbs 3.3 kg				
RP Model Internal Diameter of Tape Roll	3.0 in. 75 mm				
Electrical Requirements	120-240 VAC 50/60 Hz				

#### **EZ-10K Auto Tape Dispenser**



ASG #66148

- Tape dispenser with edge folding function
- Memory function: six different lengths can be retained
- Programming function: six different lengths can be programmed to cut
- Dual photo sensors allow two rolls of tape to be cut at same time
- Tape support to position a cut piece of tape
- No bobbin needed
- Accessories Included: Separator, Blade Oil, Guide Plate, Power Cord
- Uses a range of tape thickness from 0.002 to 0.012 in. (0.05 0.3 mm)
- Usable tapes include but are not limited to: Craft, PP, Vinyl, Filament, Glass, Cloth, Double-sided, Strapping, Protective Film, Aluminum foil, and non-adhesive tapes
- Has a feeding speed of 8.7in/sec. (220mm/sec.)
- Anti-static ABS body material
- RP Model (ASG #66148-RP) removes paper backing from tape
- Arm mount kit available, please see page 24 for additional information



Example of edge folding feature

ASG Number	66148 (EZ-10K)				
Size	4.57 x 5.83 x 8.78 in.	116 x 148 x 222			
Tape Width	0.24 to 2.36 in. 6 to 60 mm				
Cut Length*	0.2 to 39 in.*	5 to 999 mm*			
Folding Length	0.3 in.	7 mm			
Max. Diameter of Outside Roll	11.81 in.	300 mm			
Weight	4 lbs 1.83 kg				
Auto Feed	Yes				
Double Sided	Y	es			
ESD Safe	Y	es			
Electrical Requirements	120-240 VA	AC 50/60 Hz			
RP Model Dimensions	4.57 x 11.9 x 12.6 in.	116 x 302 x 320 mm			
RP Model Weight	7.3 lbs 3.3 kg				
RP Model Internal Diameter of Tape Roll	3.0 in. 75 mm				
Electrical Requirements	120-240 VAC 50/60 Hz				

 $<sup>\</sup>mbox{\ensuremath{^{\star}}}$  The cut length with the edge folding feature is 15-999mm (0.6in-39in)



ASG #66138

#### Arm Mount Kit for EZ-9000GR and EZ-10K

- Features 3-point telescoping motion
- Easily position your tape dispenser for the ideal angle and distance
- Reach: Extends tape dispenser up to 22 in. (56cm)
- 9.5 in. (24 cm) variable height adjustment allows arm installation at different heights
- 7 20 lb. weight capacity
- Mounting options: desk clamp attaches to surface edge 0.5 to 1.875 in. (13 to 48 mm) thick; grommet mount attaches through surface holes 0.3 to 2 in. (8 to 51mm) wide and up to 2.5 in. (63 mm) thick
- Durable, easy-to-clean exterior composed of aluminum, high grade plastic and powder coated painted steel

#### EZ-6000 and EZ-6000RP Standard Tape Dispensers



ASG #66121

ASG #66133 (RP)

- Cuts lengths from 1.6 to 39 in. (40 to 999 mm) in 0.03 in. (1 mm) increments
- Eliminates wasted tape
- Can accommodate 1 roll of tape
- Manual or automatic dispensing. Manual dispensing presents the next piece of tape at the easy push of a button, automatic dispensing presents the next piece of tape automatically
- 220V available, contact ASG for additional information
- RP Model (ASG #66133) includes the EZ-6000, bracket and bobbin removes paper backing from tape

ASG Number	66121 (EZ-6000)   66133 (EZ-6000RP)				
Accuracy of Cut	$\pm$ 0.125 in. $\pm$ 3.2 mm				
Size	5.7 x 11.4 x 9.3 in.	144 x 289 x 237 mm			
Tape Width	0.6 to 3.15 in.	15 to 80 mm			
Cut Length	1.6 to 39 in.	40 to 999 mm			
Max. Diameter of Outside Roll	5.9 in. 150 mm				
Weight	20.3 lbs 9.2 kg				
Auto Feed	Yes				
Double Sided	N	lo			
ESD Safe	No				
Core Diameter of Tape Roll	3 in. 75 mm				
Electrical Requirements	120V 50/60 Hz				

## EZ-3000, EZ-3000K, EZ-3080, EZ-3150, EZ-3250 Extra Heavy Duty/Wide Tape Dispensers



ASG #66104

- Available for vinyl, masking, cellophane, polyethylene, paper, cotton cloth, mylars, Kapton®, anti-static, polyimide, glass cloth, aluminum foil, double sided, PTFE Nomex®, glass filament and others
- Variable dispensing intervals
- Fully enclosed metal cabinet
- Modification required for double sided tape
- 220V available, contact ASG for additional information
- Manual or automatic dispensing. Manual dispensing presents the next piece of tape at the easy push of a button, automatic dispensing presents the next piece of tape automatically
- Can accommodate 1 roll of tape

ASG Number	ASG # 66102 (EZ-3000)   ASG #66115 (EZ-3000K)				
Accuracy of Cut	±0.06 in. ±1.5 mm				
Size	7.5 x 9.7 x 11.7 in. 191 x 247 x 298 mm				
Tape Width	0.59 to 2.37 in.	15 to 60 mm			
Cut Length	1.98 to 39 in. 40 to 999 mm				
Max. Diameter of Outside Roll	7.91 in. 200 mm				
Weight	25.3 lbs 11.5 kg				
Auto Feed	Yes				
Core Diameter of Tape Roll	3 in. 75 mm				
Electrical Requirements	120V 50/60 Hz				

ASG Number	ASG # 66104 (EZ-3080)				
Accuracy of Cut	±0.06 in. ±1.5 mm				
Size	7.5 x 9.7 x 11.7 in.	191 x 247 x 298 mm			
Tape Width	0.59 to 3.15 in. 15 to 80 mm				
Cut Length	1.98 to 39 in. 40 to 999 mm				
Max. Diameter of Outside Roll	5.12 in. 130 mm				
Weight	26.5 lbs 12 kg				
Auto Feed	Yes				
Core Diameter of Tape Roll	3 in. 75 mm				
Electrical Requirements	120V 50/60 Hz				



## EZ-3000, EZ-3000K, EZ-3080, EZ-3150, EZ-3250 Extra Heavy Duty/ Wide Tape Dispensers (Continued)

ASG Number	ASG # 66106 (EZ-3150)			
Accuracy of Cut	±0.06 in. ±1.5 mm			
Size	13 x 9.7 x 11.7 in.	332 x 247 x 298 mm		
Tape Width	0.59 to 5.9 in.	15 to 150 mm		
Cut Length	1.98 to 393 in. 40 to 9999 mm			
Max. Diameter of Outside Roll	7.9 in. 200 mm			
Weight	39.6 lbs 18 kg			
Auto Feed	Yes			
Core Diameter of Tape Roll	3 in. 75 mm			
Electrical Requirements	120V 50/60 Hz			

ASG Number	ASG # 66108 (EZ-3250)				
Accuracy of Cut	±0.06 in. ±1.5 mm				
Size	16.9 x 9.7 x 11.7 in.	430 x 247 x 298 mm			
Tape Width	0.59 to 9.8 in.	15 to 250 mm			
Cut Length	1.98 to 393 in. 40 to 9999 mm				
Max. Diameter of Outside Roll	7.9 in. 200 mm				
Weight	47.4 lbs 21.5 kg				
Auto Feed	Yes				
Core Diameter of Tape Roll	3 in. 75 mm				
Electrical Requirements	120V 50/60 Hz				

## **Section 5: Screw Presenters and Accessories**

#### **OM Series Manual and Robotic Screw Presenters**



ASG #67456

- Accommodates wide variety of screw sizes by plugging in interchangeable rails
- Large storage capacity
- Screw scooping chamber holds up to 500cc
- Fast screw delivery
- Radial indexing escaper function loads 3 screws in a row for fast and continuous feeding
- Motor overload stop function for reverse power protection
- Screw sizes from M2 to M6
- Only for use with ferrous screws up to 25 mm (0.98 in.) long
- Each model supplied with appropriate rail assembly for its rated screw size. See Rail #
   Supplied With Presenter column in charts below for rail replacement or to change rail
   to a different capacity
- Dimensions: 4.7 x 8.9 x 6.0 in. (119 x 226 x 152 mm)
- Power adapter: AC 100-240V Input to DC 15 Volt 1 Amp Output

#### **OM Series Manual Screw Presenters**

Model Number	Max. Screw Diameter	Max. Screw Length		Rail # Supplied		
Woder Number	A3G Nulliber	in.	mm	in.	mm	With Presenter
OM2620M	67450	Up to 0.08	Up to 2.0	0.98	25	67470
OM2623M	67451	0.08 - 0.09	2.0 - 2.3	0.98	25	67483
OM2626M	67452	0.09 - 0.10	2.3 - 2.6	0.98	25	67472
OM2630M	67453	0.10 - 0.12	2.6 - 3.0	0.98	25	67468
OM2635M	67454	0.12 - 0.14	3.0 - 3.5	0.98	25	67474
OM2640M	67455	0.14 - 0.16	3.5 - 4.0	0.98	25	67476
OM2650M	67456	0.16 - 0.20	4.0 - 5.0	0.98	25	67478
OM2660M	67457	0.20 - 0.24	5.0 - 6.0	0.98	25	67480

#### **OM Series Robotic Screw Presenters**

Model Number ASG Number	Max. Screv	v Diameter	Max. Screw Length		Rail # Supplied	
Model Number	ASG Number	in.	mm	in.	mm	With Presenter
OM2620R	67460	Up to 0.08	Up to 2.0	0.98	25	67471
OM2623R	67461	0.08 - 0.09	2.0 - 2.3	0.98	25	67484
OM2626R	67462	0.09 - 0.10	2.3 - 2.6	0.98	25	67473
OM2630R	67463	0.10 - 0.12	2.6 - 3.0	0.98	25	67469
OM2635R	67464	0.12 - 0.14	3.0 - 3.5	0.98	25	67475
OM2640R	67465	0.14 - 0.16	3.5 - 4.0	0.98	25	67477
OM2650R	67466	0.16 - 0.20	4.0 - 5.0	0.98	25	67479
OM2660R	67467	0.20 - 0.24	5.0 - 6.0	0.98	25	67481



# 80cc screw hopper

#### **NSB** and **NSR** Series Screw Presenters

- Accommodates wide variety of screw sizes by plugging in interchangeable rails
- Flat, horizontal rail design eliminates screw jams
- Handles #000 to #4 screws; up to 20mm (0.78 in.) long
- Each model supplied with appropriate rail assembly for its rated screw size. See Rail # Supplied With Presenter column in charts below for rail replacement or to change rail to a different capacity
- Dimensions: 7.1 x 5.7 x 4.8 in. (181 x 145 x 123 mm); Weight: 7.0 lbs (3.18 kg)
- 220V available, contact ASG for additional information

ASG #67241

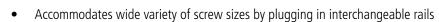
#### **NSB Series (Manual Pick-Up) Screw Presenters**

Model	ASG Number	Nominal S	anous Cino	Screw Diam	eter Range	Max. Screw Length		Rail # Supplied
Number	A3G Nullibel	Nonnina	ociew size	in.	mm	in.	mm	67320 67321 67322
NSB-10	67240	#000	1.0 mm	Up to 0.039	Up to 1.0	0.7874	20	67320
NSB-12	67241	#00	1.2 mm	0.039 - 0.047	1.0 - 1.2	0.7874	20	67321
NSB-14	67242	#0	1.4 mm	0.047 - 0.055	1.2 - 1.4	0.7874	20	67322
NSB-17	67243	N/A	1.7 mm	0.055 - 0.067	1.4 - 1.7	0.7874	20	67323
NSB-20	67244	#1	2.0 mm	0.067 - 0.079	1.7 - 2.0	0.7874	20	67324
NSB-23	67245	#2	2.3 mm	0.079 - 0.090	2.0 - 2.3	0.7874	20	67325
NSB-26	67246	#3	2.6 mm	0.090 - 0.102	2.3 - 2.6	0.7874	20	67326
NSB-30	67247	#4	3.0 mm	0.102 - 0.118	2.6 - 3.0	0.7874	20	67327

#### **NSR Series (Robotic Pick-Up) Screw Presenters**

Model	ACC Number	Nominal S	over Cine	Screw Diam	eter Range	Max. Screw Length		Rail # Supplied
Number	ASG Number	Nominal S	crew Size	in.	mm	in.	mm	With Presenter  67350  67351  67352  67353
NSR-10	67290	#000	1.0 mm	Up to 0.039	Up to 1.0	0.7874	20	67350
NSR-12	67291	#00	1.2 mm	0.039 - 0.047	1.0 - 1.2	0.7874	20	67351
NSR-14	67292	#0	1.4 mm	0.047 - 0.055	1.2 - 1.4	0.7874	20	67352
NSR-17	67293	N/A	1.7 mm	0.055 - 0.067	1.4 - 1.7	0.7874	20	67353
NSR-20	67294	#1	2.0 mm	0.067 - 0.079	1.7 - 2.0	0.7874	20	67354
NSR-23	67295	#2	2.3 mm	0.079 - 0.090	2.0 - 2.3	0.7874	20	67355
NSR-26	67296	#3	2.6 mm	0.090 - 0.102	2.3 - 2.6	0.7874	20	67356
NSR-30	67497	#4	3.0 mm	0.102 - 0.118	2.6 - 3.0	0.7874	20	67357





- Rotary screw pick-up escapement
- Pick-up rate of up to two screws per second
- 80cc screw hopper
- Flat, horizontal rail design eliminates screw jams
- Handles #000 to #4 screws; up to 20mm (0.78in) screws
- Each model supplied with appropriate rail assembly for its rated screw size. See Rail #
  Supplied With Presenter column in charts below for rail replacement or to change rail
  to a different capacity
- **Dimensions:** 7.1 x 5.7 x 4.8 in. (181 x 145 x 123 mm); Weight: 7.0 lb (3.18 kg)
- 220V available, contact ASG for additional information



#### **NSBI Series (Manual Pick-Up) Screw Presenters**

Model	ASG Number	Naminal 6	icrew Size	Screw Diam	eter Range	Max. Screw Length		Rail # Supplied
Number	A3G Nullibel	Nominal	ociew size	in.	mm	in.	mm	With Presenter 67379 67380 67381 67382 67383
NSBI-10	67359	#000	1.0 mm	Up to 0.039	Up to 1.0	0.7874	20	67379
NSBI-12	67360	#00	1.2 mm	0.039 - 0.047	1.0 - 1.2	0.7874	20	67380
NSBI-14	67361	#0	1.4 mm	0.047 - 0.055	1.2 - 1.4	0.7874	20	67381
NSBI-17	67362	N/A	1.7 mm	0.055 - 0.067	1.4 - 1.7	0.7874	20	67382
NSBI-20	67363	#1	2.0 mm	0.067 - 0.079	1.7 - 2.0	0.7874	20	67383
NSBI-23	67364	#2	2.3 mm	0.079 - 0.090	2.0 - 2.3	0.7874	20	67384
NSBI-26	67365	#3	2.6 mm	0.090 - 0.102	2.3 - 2.6	0.7874	20	67385
NSBI-30	67366	#4	3.0 mm	0.102 - 0.118	2.6 - 3.0	0.7874	20	67386

#### **NSRI Series (Robotic Pick-Up) Screw Presenters**

Model	ASG Number	Nominal (	Screw Size	Screw Diam	eter Range	Max. Screw Length		Rail # Supplied
Number	A3G Nullibel	Nominal	ociew size	in.	mm	in.	mm	With Presenter
NSRI-10	67439	#000	1.0 mm	Up to 0.039	Up to 1.0	0.7874	20	67379
NSRI-12	67440	#00	1.2 mm	0.039 - 0.047	1.0 - 1.2	0.7874	20	67380
NSRI-14	67441	#0	1.4 mm	0.047 - 0.055	1.2 - 1.4	0.7874	20	67381
NSRI-17	67442	N/A	1.7 mm	0.055 - 0.067	1.4 - 1.7	0.7874	20	67382
NSRI-20	67443	#1	2.0 mm	0.067 - 0.079	1.7 - 2.0	0.7874	20	67383
NSRI-23	67444	#2	2.3 mm	0.079 - 0.090	2.0 - 2.3	0.7874	20	67384
NSRI-26	67445	#3	2.6 mm	0.090 - 0.102	2.3 - 2.6	0.7874	20	67385
NSRI-30	67446	#4	3.0 mm	0.102 - 0.118	2.6 - 3.0	0.7874	20	67386





ASG #67212

#### NJ, NJ-F, NJL, and NJR Series Screw Presenters

- Accommodates wide variety of screw sizes by plugging in interchangeable rails
- 150cc hopper
- Flat, horizontal rail design eliminates screw jams
- Handles #6 to #10 screws, up to 18mm (0.71 in.) long
- Each model supplied with appropriate rail assembly for its rated screw size. See Rail #
  Supplied With Presenter column in charts below for rail replacement or to change rail
  to a different capacity
- NJ and NJL Dimensions: 8.5 x 5.4 x 5.1 in. (215 x 136 x 130 mm)
- NJR Dimensions: 10.8 x 5.4 x 5.2 in. (274 x 156 x 134 mm)
- 220V available, contact ASG for additional information

#### NJ Series (Manual Pick-Up) Screw Presenters

Model	ASG Number	Nominal 6	Carrony Cimo	Screw Dian	neter Range	Max. Screw Length		Rail # Supplied
Number	ASG Number	Nominal	Nominal Screw Size		mm	in.	mm	With Presenter
NJ-4535	67212	#6	3.5 mm	0.12 - 0.14	3.0 - 3.5	0.7874	20	67312
NJ-4540	67214	#6 and #8	4.0 mm	0.14 - 0.16	3.5 - 4.0	0.7874	20	67314
NJ-4550	67216	#10	5.0 mm	0.16 - 0.20	4.0 - 5.0	0.7874	20	67316

## NJ-F Series (Manual Pick-Up) Screw Presenters with Rails for Flat Head Screws

Model	ASG Number	Naminal C	anau Cina	Screw Diam	eter Range	Max. Screw Length		Rail # Supplied	
Number	ASG Number	Nominai S	Nominal Screw Size		mm	in.	mm	With Presenter	
NJ-4535 F	67264	#6	3.5 mm	0.12 - 0.14	3.0 - 3.5	0.7874	20	67312	
NJ-4540 F	67266	#6 and #8	4.0 mm	0.14 - 0.16	3.5 - 4.0	0.7874	20	67314	
NJ-4550-F	67268	#10	5.0 mm	0.16 - 0.20	4.0 - 5.0	0.7874	20	67316	

#### **NJL Series (Manual Pick-Up) Screw Presenters**

Model	ASG Number	Nominal 6	Screw Size	Screw Diam	neter Range	Max. Scre	w Length	Rail # Supplied
Number	ASG Number	Nominal	crew Size	in.	mm	in.	mm	With Presenter
NJL-4535	67408	#6	3.5 mm	0.12 - 0.14	3.0 - 3.5	0.98	25	67344
NJL-4540	67410	#6 and #8	4.0 mm	0.14 - 0.16	3.5 - 4.0	0.98	25	67345
NJL-4550	67412	#10	5.0 mm	0.16 - 0.20	4.0 - 5.0	0.98	25	67346

#### NJR Series (Robotic Pick-Up) Screw Presenters

Model	ASG Number	Nominal 6	Screw Size	Screw Diam	eter Range	Max. Screw Length		Rail # Supplied
Number	A3G Nullibel	Nominal	ociew Size	in.	mm	in.	mm	with Presenter
NJR-4535	67282	#6	3.5 mm	0.12 - 0.14	3.0 - 3.5	0.7874	20	726832
NJR-4540	67284	#6 and #8	4.0 mm	0.14 - 0.16	3.5 - 4.0	0.7874	20	726834
NJR-4550	67286	#10	5.0 mm	0.16 - 0.20	4.0 - 5.0	0.7874	20	726836

#### ASP-81A



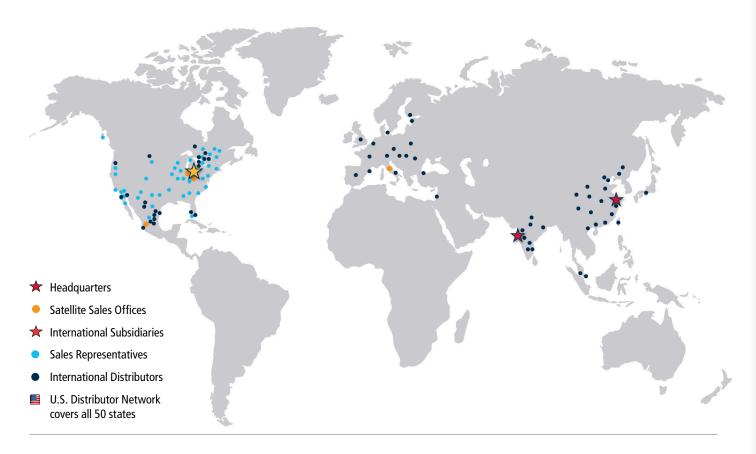
ASG #67434

- No rail changes necessary; adjusts to accommodate screw size
- Single feeder will feed screws from sizes #000 to #10, up to 5 mm (0.196in.)
- Easy adjustment of vibration time, amplitude and operation shut off delay
- Smooth vacuum pick-up operation
- Adjustable sweeping brush and bit guide allows use of standard diameter bits
- Bi-directional brush rotation provides fast removal of screws jams
- Accessories Included: AC adapter, adjusting tool, additional stopper and shims conveniently held in lid

ASG Number	67434
Applicable Screw Length	19mm (0.748 in.) under the head
Electrical Requirements	100 to 240VAC Input

#### **Screw Presenter Accessories**

ASG Number	Description
65232	Adjusting Tool
65230	Bit Magnetizer
65235	Bit Magnetizer Ring
67318	Cover Plate (NJ Series)
65236	ASP-81A Adjusting Wrench
67420	ASP-81A AC Adapter
68423	ASP-81A Stopper (2.0 - 5.0 mm)
67422	ASP-81A Stopper (1.0 - 2.0 mm)
67421	ASP-81A Shim Set



## Our footprint covers the globe!

#### **Global Support**

ASG employs a team of technical experts to provide support, repair, calibration and preventative maintenance services. We welcome the opportunity to provide assistance by telephone or online chat Monday through Friday, 8 a.m. to 5 p.m. (U.S. Eastern Time) excluding holidays.

ASG maintains subsidiaries in Shanghai, China and Mumbai, India, and sales offices in Mexico and Europe to provide direct support to our international customers. We work together with our global Field Sales Representative and Distributor Network to help customers standardize their assembly equipment and processes around the world.

Distributor:			
Distributor.			



#### **Products and Solutions for Assembly**

June 2017

ASG USA Headquarters Jergens Way, 15700 S. Waterloo Road Cleveland, OH 44110-3898 USA Phone: (216) 486-6163 Toll-free USA: (888) 486-6163 Fax: (216) 481-4519 Email: asginfo@asg-jergens.com

ASG China Subsidiary Unit 301 Level 3, Block A A-REIT City at Jinqiao, 200 Jinsu Road, Shanghai, Pudong 201206 CHINA Phone: +86 21 58209175 Fax: +86 21 58353696 Email: rafael.qi@asg-jergens.com ASG India Subsidiary B-607, Mahaavir Icon, Plot No. 89, Sector 15, C.B.D. Belapur Navi Mumbai-400 614, Maharastra INDIA Phone: +91 22 27572998 Mobile: +91 98 334 04986 Email: jpk@asq-jergens.com